

Results

Survey 418921

Number of records in this query:	8
Total records in survey:	8
Percentage of total:	100.00%



Field summary for A

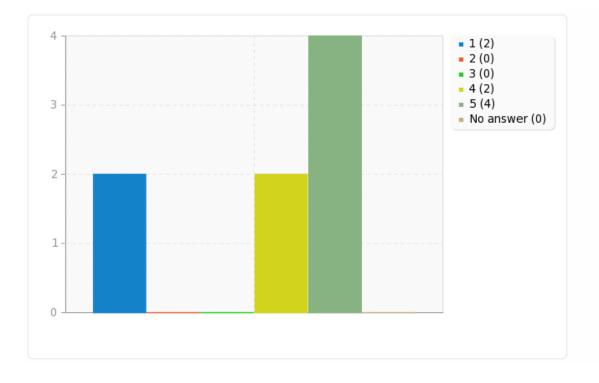
Initiatives to connecting the unconnected should focus on addressing demand-side challenges as well as supply-side challenges.

Answer	Count	Percentage	Sum
1 (1)	2	25.00%	25.00%
2 (2)	0	0.00%	
3 (3)	0	0.00%	0.00%
4 (4)	2	25.00%	
5 (5)	4	50.00%	75.00%
No answer	0	0.00%	
Arithmetic mean	3.75		
Standard deviation	1.75		
Sum (Answers)	8	100.00%	100.00%
Number of cases	8	100.00%	



Field summary for A

Initiatives to connecting the unconnected should focus on addressing demand-side challenges as well as supply-side challenges.





Field summary for AA [Strengths and opportunities]

Answer	Count	Percentage	
Answer	0	0.00%	
No answer	2	100.00%	
ID	Re	sponse	



Field summary for AA [Strengths and opportunities]





Field summary for AA [Concerns and weaknesses]

Answer	Count	Percentage	
Answer	0	0.00%	
No answer	2	100.00%	
ID	Re	sponse	



Field summary for AA [Concerns and weaknesses]





Field summary for B


The development of consistent and meaningful input and outcome measures is essential if communities are to benefit from the experiences of other communities.

Answer	Count	Percentage	Sum
1 (1)	2	25.00%	25.00%
2 (2)	0	0.00%	
3 (3)	0	0.00%	0.00%
4 (4)	2	25.00%	
5 (5)	4	50.00%	75.00%
No answer	0	0.00%	
Arithmetic mean	3.75		
Standard deviation	1.75		
Sum (Answers)	8	100.00%	100.00%
Number of cases	8	100.00%	



Field summary for B

The development of consistent and meaningful input and outcome measures is essential if communities are to benefit from the experiences of other communities.



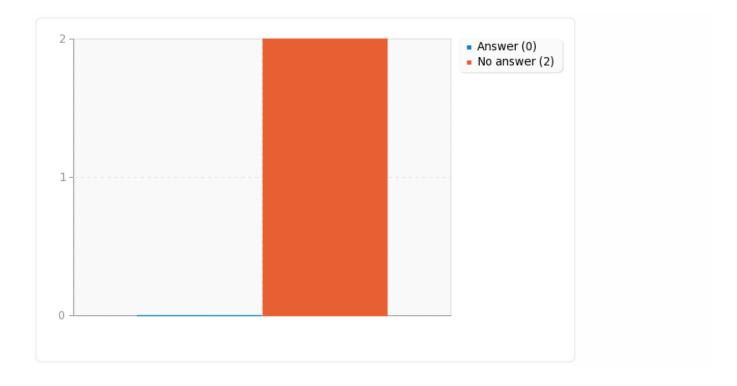


Field summary for BB [Strengths and opportunities]

Answer	Count	Percentage
Answer	0	0.00%
No answer	2	100.00%
ID	Respon	ISE



Field summary for BB [Strengths and opportunities]



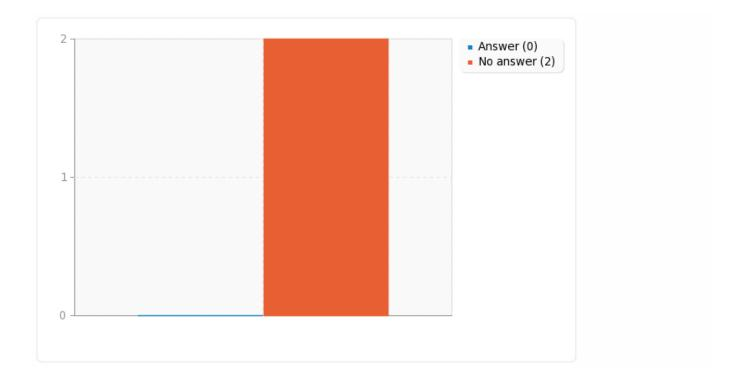


Field summary for BB [Concerns and weaknesses]

Answer	Count	Percentage	
Answer	0	0.00%	
No answer	2	100.00%	
ID	Re	sponse	



Field summary for BB [Concerns and weaknesses]





Field summary for C

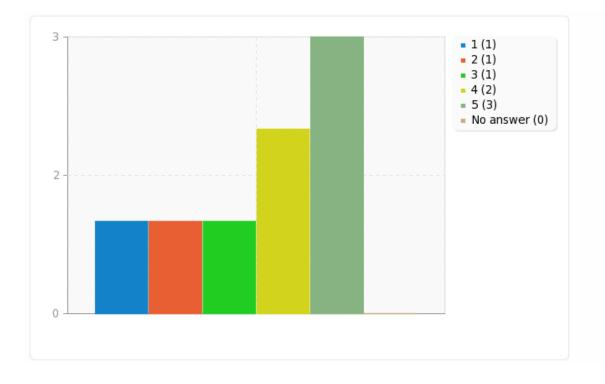
The lack of systematic data that spans different initiatives is impeding efforts to share learning's about ways to connect the unconnected.

Count	Percentage	Sum
1	12.50%	25.00%
1	12.50%	
1	12.50%	12.50%
2	25.00%	
3	37.50%	62.50%
0	0.00%	
3.63		
1.51		
8	100.00%	100.00%
8	100.00%	
	3 0 3.63 1.51 8	1 12.50% 1 12.50% 1 12.50% 2 25.00% 3 37.50% 0 0.00% 3.63



Field summary for C

The lack of systematic data that spans different initiatives is impeding efforts to share learning's about ways to connect the unconnected.



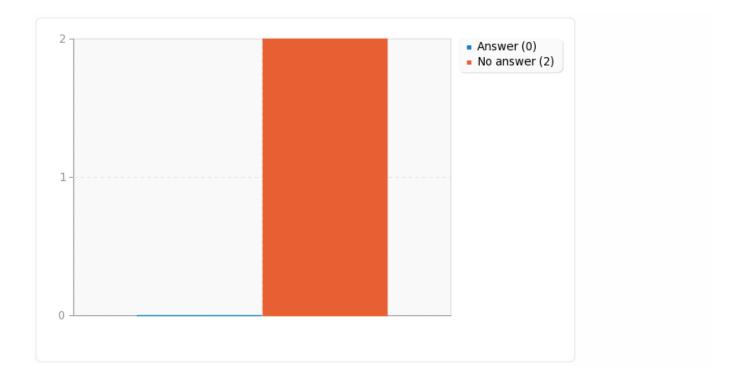


Field summary for CC [Strengths and opportunities]

Answer	Count	Percentage	
Answer	0	0.00%	
No answer	2	100.00%	
ID	I	Response	



Field summary for CC [Strengths and opportunities]





Field summary for CC [Concerns and weaknesses]

Answer	Count	Percentage	
Answer	0	0.00%	
No answer	2	100.00%	
ID	Res	sponse	



Field summary for CC [Concerns and weaknesses]





Field summary for D

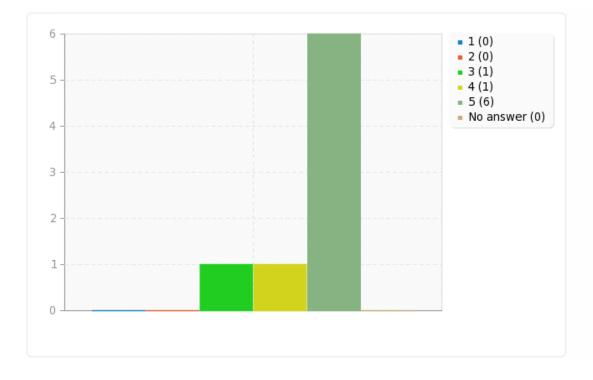
Initiatives to connecting the unconnected should focus not just on rural connectivity, but also on other communities that face connectivity barriers, including women, senior citizens, and the uniquely abled.

Answer	Count	Percentage	Sum
1 (1)	0	0.00%	0.00%
2 (2)	0	0.00%	
3 (3)	1	12.50%	12.50%
4 (4)	1	12.50%	
5 (5)	6	75.00%	87.50%
No answer	0	0.00%	
Arithmetic mean	4.63		
Standard deviation	0.74		
Sum (Answers)	8	100.00%	100.00%
Number of cases	8	100.00%	



Field summary for D

Initiatives to connecting the unconnected should focus not just on rural connectivity, but also on other communities that face connectivity barriers, including women, senior citizens, and the uniquely abled.






Field summary for DD [Strengths and opportunities]

Answer	Count	Percentage	
Answer	0	0.00%	
No answer	2	100.00%	
ID	Re	esponse	



Field summary for DD [Strengths and opportunities]






Field summary for DD [Concerns and weaknesses]

Answer	Count	Percentage	
Answer	0	0.00%	
No answer	2	100.00%	
ID	Res	sponse	



Field summary for DD [Concerns and weaknesses]





Field summary for E

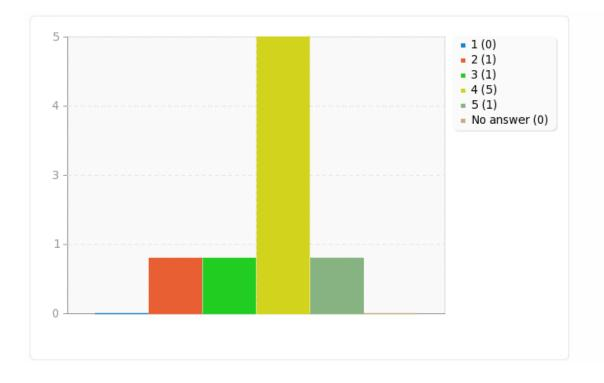
The strategies for connecting the unconnected in the developed world differ from those in the developing world.

Answer	Count	Percentage	Sum
1 (1)	0	0.00%	12.50%
2 (2)	1	12.50%	
3 (3)	1	12.50%	12.50%
4 (4)	5	62.50%	
5 (5)	1	12.50%	75.00%
No answer	0	0.00%	
Arithmetic mean	3.75		
Standard deviation	0.89		
Sum (Answers)	8	100.00%	100.00%
Number of cases	8	100.00%	



Field summary for E

The strategies for connecting the unconnected in the developed world differ from those in the developing world.






Field summary for EE [Strengths and opportunities]

Answer	Count	Percentage	
Answer	0	0.00%	
No answer	2	100.00%	
ID	Res	sponse	



Field summary for EE [Strengths and opportunities]






Field summary for EE [Concerns and weaknesses]

Answer	Count	Percentage
Answer	0	0.00%
No answer	2	100.00%
ID	Respons	e



Field summary for EE [Concerns and weaknesses]





Field summary for G

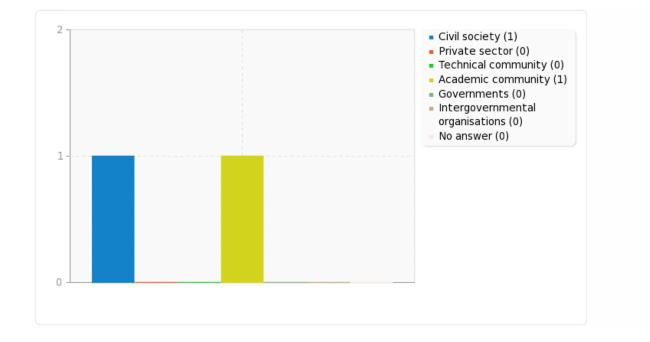
What stakeholder group do you primarily identify as?

Answer	Count	Percentage
Civil society (A1)	1	50.00%
Private sector (A2)	0	0.00%
Technical community (A3)	0	0.00%
Academic community (A4)	1	50.00%
Governments (A5)	0	0.00%
Intergovernmental organisations (A6)	0	0.00%
No answer	0	0.00%



Field summary for G

What stakeholder group do you primarily identify as?





Field summary for H

To submit, sign the form by entering your name. Names will be publicly available.

Answer		Count	Percentage
Answer		2	100.00%
No answer		0	0.00%
ID	Response		
51	Christopher Yoo		
60	Vrikson Acosta www.linkedin.com/in/vrikson-acosta www.twitter.com/Vrikson_Acosta		